

- PURE BRONZE 90% COPPER AND 10% TIN
- TRADITIONAL HANDCRAFTED DESIGNS
- WILL NEVER RUST LASTS A LIFETIME
- CUSTOM FABRICATION AND DESIGN

Coastal Bronze was created to provide a reliable and cost effective source for all solid bronze hardware in rustic old world designs for coastal areas and rustic settings. Coastal Bronze products fill a gap that has existed for years in hardware lines for these types of products.

NON-LATCH SIDE

SIDE OF 2,

LATCH SIDE

Introduction

In 2006, we recognized a niche in the hardware industry where the environmental elements weighed

heavily on the man made structures within it. Necessity lead to discovery, and discovery lead to the creation of **Coastal Bronze**.

We offer a full line of traditional pure bronze hardware solutions for gates, doors, windows, new construction and remodels. We provide a unique solution for any structure that requires a life long product to combat the harsh outdoor elements while maintaining a classic and charming design.

- Cost Effective and Reliable Old World Designs
- Custom Design and Fabrication for Unique and Challenging Hardware Scenarios
- A Vision Driven by Our Partners as well as the End Users of Our Products
- Dedication to Outstanding Customer Service, Striving to Exceed Expectations



Commitment To The Environment

At Coastal Bronze, our recycled bronze products represent our commitment to the environment.

We care about the planet at Coastal Bronze. With future generations in mind, we carefully choose Manufacturing Materials with the intent of a greater contribution to the health of the environment. Our hardware is manufactured from recycled copper as well as tin salvaged from various sources for a purely recycled process. While our hardware is 100% recycled material, our sub-assemblies and screws are non-recycled.







60-100 Ring Turn Drop Bar LatchOperable from Both Sides. Drop Bar 7"
Back Plate 2-3/4" x 4-1/2", Ring Diameter 3-1/2"
Handing Required Right Hand Pictured



60-200
Large Ring on Plate
Back Plate 2-3/4" x 4-1/2"
Ring Diameter 4-3/4"
Can be used with Spring Latch



60-110 Ring Turn on Plate Back Plate 2-3/4" x 4-1/2" Ring Diameter 3-1/2" Can be used with Spring Latch

60-310 Lever on Plate Back Plate 2-3/4" x 4-1/2" Lever 6" x 1", 3-1/4" Proj. Can be used with Spring Latch





60-300 Lever Drop Bar LatchOperable from Both Sides. Drop Bar 7"
Back Plate 2-3/4" x 4-1/2", Lever 6" x 1"
Handing Required Left Hand Pictured







90-100 - Surface Slide Bolt 8" x 1-3/4"



90-200 - Surface Slide Bolt 4" x 1-1/2"

70-300-14 - Surface Slide Bolt14" x 1-1/2" **70-300-20 - Surface Slide Bolt**20" x 1-1/2"



70-300 - Shutter Slide Bolt 6-1/2" x 1-1/2" Catch 2" x 1-1/2" Throw 2"





90-110 - Mortise Plate For 8" Slide Bolt 90-111 - Mortise Plate For 6-1/2" Slide Bolt 90-112- Mortise Plate For 4" Slide Bolt



90-114 - Universal Plate For 4" & 6-1/2" Slide Bolt 90-115 - Universal Plate For 8" Slide Bolt



Thumb Latches



40-300 Side View Tail Piece 3-3/4"



40-310 **Thumb Latch** 10" Long 2-1/4" Wide



Drop Bars

50-100 Drop Bar with Knob Bar 7-1/2"

Catch Plate 3-3/4" x 1"

50-125 Drop Bar no Knob Bar 7-1/2"

Catch Plate 3-3/4" x 1"



40-300

8" Long

Thumb Latch

1-3/4" Wide

50-510 Reverse Bar Catch 1-7/8" x 2-3/8" 1/2" Thick

50-500





Catch Plate 4" x 3/4"



50-130 Reverse Drop Bar





Latch Side Handle 8-3/4" x 1-3/4"

Double Thumb Latch 10"

40-350 (Gate 1-1/2" to 1-7/8" Thick)

40-355 (Gate 2" to 2-3/8" Thick)

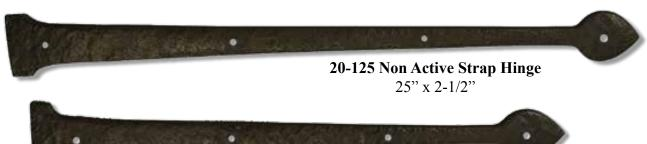
40-360 (Gate 2-1/2" to 2-7/8" Thick)

40-365 (Gate 3" to 3-1/2" Thick)

Handle 10" x 2"

Latch Side Handle 10-3/4" x 2"





20-120 Non Active Strap Hinge 20" x 2-1/2"



20-115 Non Active Strap Hinge

15" x 2-1/4"

Also Available

20-112 Non Active Strap Hinge 12" x 2"

20-108 Non Active Strap Hinge 8" x 2"

20-105 Non Active Strap Hinge 5" x 1-1/2"



20-413 Non Active Band Hinge

4" Back Edge 13" x 2" - 1/4" Thick

20-422 Non Active Band Hinge

4" Back Edge 22" x 2" x 1/4" Thick



20-155 Non Active Band Hinge

28" x 2" - 1/4" Thick



20-150 Non Active Band Hinge

22" x 2" - 1/4" Thick



20-145 Non Active Band Hinge

15" x 2" - 1/4" Thick



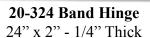
20-140 Non Active Band Hinge

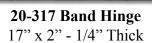
10" x 2" - 1/4" Thick





20-330 Band Hinge 30" x 2" - 1/4" Thick







20-312 - Band Hinge 12" x 2" - 1/4" Thick

One pair (2) Band Hinges will support up to 140 lbs. 3 Band Hinges will support up to 225 lbs.



Arch Band Hinge

20-312-A - 12" x 1-1/4" - 1/4" Thick **20-317-A** - 17" x 1-1/4" - 1/4" Thick **20-324-A** - 24" x 1-1/4" - 1/4" Thick **20-330-A** - 30" x 1-1/4" - 1/4" Thick





12" x 1-1/4" - 1/4" Thick 20-260 - Pintle on Plate - Small 1-1/4" x 3-3/4"

One pair (2) Band Hinges will support up to 60 lbs. 3 Band Hinges will support up to 100 lbs.

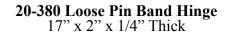




Lags are for band hinges only



Right and Left Hand Available





One Pair (2) Hinges Will Support Up To 250 lbs.

3 Hinges Will Support Up To 350 lbs.

Handling Required Left Hand Pictured



Mounting Plate 2" x 6-1/4"



20-500 H-Hinge Bolt 4-7/8" x 7" 4-1/2" At Pin Barrel 3/4" Specify Square or Hex Lags


20-501 H-Hinge Screw 4-7/8" x 7" 4-1/2" At Pin Barrel 3/4" Countersunk #18 x 2" Screw

20-305 Edge Mount Hinge 5" x 2" Works with any Pintle





20-310 T-Band Hinge 7-1/2" Tall 1-5/8" Wide Works with any pintle Pintle not included







30-400 Button Tip 4" x 4"

Heavy Duty Hinges 4" x 4"

• Stainless Screw: #12 x 1-1/2"

• Thickness: .26"

Hinges are casted and may vary slightly.



30-401 Ball Tip 4" x 4"



30-402 Steeple Tip 4" x 4"



30-450 Spring Hinge

- 4-1/2" x 4-1/2"
- Stainless Steel
- Stainless Spring



30-410 Template Hinge 4" x 4" 30-420 Template Hinge 4-1/2" x 4-1/2"

- Bronze Screws: #12 x 1-1/4"
- Thickness: .13"
- Smooth Finish



30-405 Button Tip 5" x 4-1/2" 30-406 Ball Tip 5" x 4-1/2" 30-407 Steeple Tip 5" x 4-1/2"

High Load Hinges 5" x 4-1/2"

- Stainless Screw: #18 x 2"
- Thickness: .27"

Hinges are casted and may vary slightly.







30-100 Deadbolt Square 2-1/2" x 3"







30-110 Deadbolt Arch



2-1/2" x 3"



30-265 Patio Deadbolt Square

30-250 Patio Bolt Square 2" x 3"

30-270 Patio Deadbolt Arch 30-251 Patio Bolt Arch 2" x 3"





30-120 Deadbolt Euro 2-1/2" x 3"



30-275 Patio Deadbolt Euro 30-252 Patio Bolt Euro





30-200 Deadbolt Square 2" x 2-1/2" WARNING: Will Not Fit on Pre Cut Doors, Minimum Thickness 1-3/4"







with three keepers





7-1/2" Tall
Works on Gates up to 2" thick
Must be mounted in concrete







70-110 - Grill 14-1/4" x 14-1/4" Bar 1/2" x 1/2" 2 Bars by 2 Bars

70-100 - Grill 14-1/4" x 14-1/4" Bar 1/2" x 1/2" 3 Bars by 2 Bars

50-710 Cabin Hook - 10-1/2" Mount Plates - 1-1/2" x 1-1/4"

50-705 Cabin Hook - 7-1/2" Mount Plates - 1-1/2" x 1-1/4"

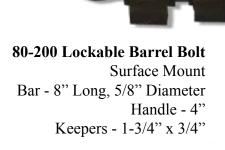
50-700 Cabin Hook - 4-1/2" Mount Plates - 1-1/2" x 1-1/4"

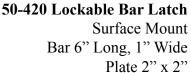


Gate Latches and Locks

50-400 Bar Latch Plate 2" x 2" Drop Bar 4" Long













50-410 **Gate Mortise Lock Plates** 1-3/4" x 1-3/4" Square 1-1/4" x 1-1/4" Ears Set of 2



Gate Stop and Closer



50-250 Gate Stop 2" x 2", 1-3/4" Tall Comes with Stop Pad



50-600 Cannon Ball Gate Closer 3" Diameter

Weighs 5 lbs.

Comes with 5 feet of chain

50-605 Cannon Ball Gate Closer

3" Diameter

Weighs 8 lbs.

Comes with 5 feet of chain



Cabinet Hardware



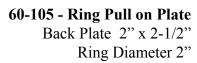


80-800 - Round Knob on Plate Knob 1" Diameter Back Plate 1-1/4" Diameter





80-810 - Oval Knob on Plate Knob 1-3/8" Diameter Back Plate 1-1/4" Diameter







80-820 - Pull Handle Wide 5" Tall 1" Center 4"



80-830 - Bin Pull Wide 4" Tall 1-1/2" Center 3-3/8"



Pull Handles



40-710 - Bar Pull Handle 8" cc 8-7/8" Over All

40-700 - Bar Pull Handle 11-1/2" cc 12-1/2" Over All

40-725 - Bar Pull Handle 16-1/2" cc 17-1/2" Over All





Door Stud Square 90-810 - 2" 90-510 - 1-1/4" 90-500 - 1"



Door Stud Round 90-860 - 2" 90-560 - 1"





Shutter Hardware



70-600 - 1-1/4" Offset **70-610** - 2-1/4" Offset **New York Style** 4 1/4" Tall x 6" Wide



70-800 - 1-1/4" Offset **70-805 -** 2-1/4" Offset **Jam Mount Pintle** Can be substituted for Pintle on Plate



70-620 - 1-1/4" Offset **70-625 -** 2-1/4" Offset **T-Hinges**



70-700 - 1-1/4" Offset **70-710 -** 2-1/4" Offset **Shutter Strap** 1-1/4" Wide x 10" Long



70-500 - Shutter Dog 7" x 2-1/2" Lag 4-1/2" Right and left hand available

60-105 - Shutter Ring Back Plate 2" x 2-1/2" Ring Diameter 2"



70-300 - Shutter Slide Bolt 6-1/2" x 1-1/2" Catch 2" x 1-1/2" Throw 2"





Bahama Hardware

70-650 - 3/4" Offset **Bahama Shutter Strap** 1-1/4" Wide x 10" Long



70-655 - 3/4" Offset **Bahama Shutter Strap Double** 1-1/4" Wide x 10" Long



70-680 Bahama Shutter Stay20" Long
Mounting Pad 2" x 5/8"





Window Hardware



60-350 LH Euro Lever Latch with Flat Catch Operable From Both Sides. Lever - 5-1/2" x 1" - 2-1/2" Proj. Back Plate 4-3/4" x 3-1/4" Handling Required Left Hand Shown



1-3/4" x 3-1/4" Flat Catch

1-3/4" x 3-1/4" Flat Catch

60-360 LH Arch Lever Latch with Flat Catch Operable From Both Sides. Lever - 4-3/4" x 3/4" - 2-1/4" Proj. Back Plate 4-3/4" x 3-1/4" Handling Required Left Hand Shown







Please Specify Mortise Strike or Flat Catch

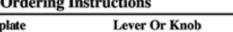


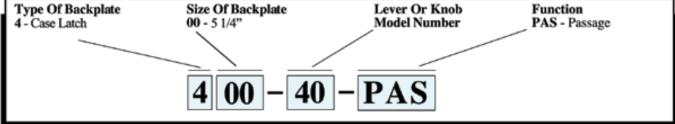


400-40 Case Latch **Case Latch** 5-1/4" x 3" Tall 3/4" Thick Drop Bar Projection 1-1/2" Catch 3-1/4" x 3/4" Backset 1-1/2" to 2" Handed Right or Left

Case Latch is one side ONLY.
Case Latch will work with any 1/2 dummy of any door hardware sets.
















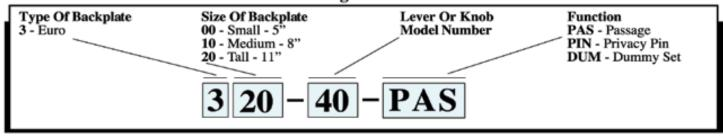
PAS



Passage / Privacy



Ordering Instructions













800-50-PAS Ring Turn on PlateBack Plate 2-3/4" x 4-1/2"
Ring Diam. 3-1/2" - 2-1/4" Proj.










SQUARE 100, ARCH 200 & EURO 300 SERIES TUBULAR LATCH & BOLT






SQUARE 100, ARCH 200 & EURO 300 SERIES TUBULAR LATCH & BOLT







SQUARE 100, ARCH 200 & EURO 300 SERIES







Ordering Instructions

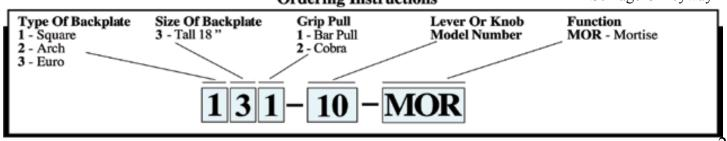
Mushroom Knob

2" x 2-1/2" Proj.

Mushroom Knob

2-1/4" x 2-1/2" Proj.

Schlage C Keyway







MOR

60



60-Oval Knob

2-1/2" x 1-1/2" 2-3/4" Proj.





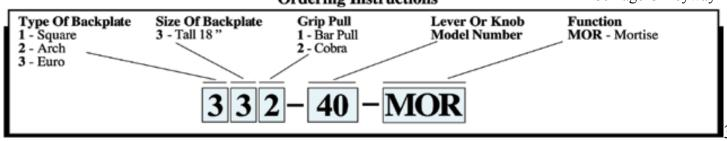
70-Small

Mushroom Knob

2" x 2-1/2" Proj.

Schlage C Keyway

50-Ring 3-1/2" Diameter 2-1/4" Proj.



75-Large

Mushroom Knob

2-1/4" x 2-1/2" Proj.

SQUARE 100, ARCH 200 & EURO 300 SERIES BAR AND COBRA PULLS



125-90-PUL Bar Pull on Square Plate 12" x 2-3/4"



225-90-PUL Bar Pull on Arch Plate 12" x 2-3/4"



325-95-PUL Cobra Pull on Euro Plate 12" x 2-3/4"



Push Plates

SQUARE 100, ARCH 200 & EURO 300 SERIES



125-00-PPO Square Push Plate 12" x 2-3/4"

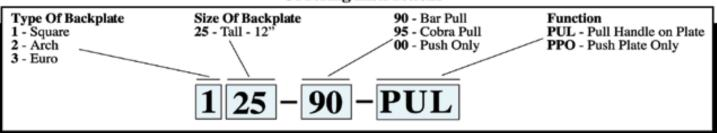


225-00-PPO Arch Push Plate 12" x 2-3/4"



325-00-PPO Euro Push Plate 12" x 2-3/4"

Ordering Instructions





Door Accessories



500-60 Door Knocker 3-1/2" x 4-1/4" Ring Diameter 3-1/2"



500-65 Arched Door Bell 2" x 3-1/2"



500-68 Square Door Bell 2" x 3-1/2"









Pocket Pulls



500-57 Square Pocket Pull 4" x 2" x 1/2" Deep



500-55 Arched Pocket Pull 4" x 2" x 1/2" Deep



500-50 Edge Pull 4" x 3/4"



Conditions and Terms of Sale

FAX ALL ORDERS TO: 1.888.778.7889. All orders must have complete company information along with Purchase Order number, date, shipping instructions, contact name and email address if available. All orders are subject to acceptance by Coastal Bronze.

Minimum Orders

Minimum order is \$50.00 Net. Orders less than \$50.00 Net are subject to a \$5.00 service charge.

Shipping Policy

In stock items will be shipped not later than 48 hours from receipt AND acceptance of Purchase Orders. Orders will be confirmed by fax, email or mail stating shipment date.

Prices

All pricing is List/Retail in US \$ Dollars

Shipping and handling will be added to ALL orders.

Prices are subject to change without notice. No shipment will be made until price change is confirmed to customer.

Special Orders/Rush Orders

Up-charges exist for special orders or rush orders etc and will be specified on request. Acceptance of these up-charges must be on the PO or in writing before order processing begins.

Freight

FOB factory dock. Freight is always added to invoice for carrier of companies choice. If shipment is required via customer's carrier, account number must be supplied in advance and included on PO. Expedited service is at the expense of the customer and will be billed at net cost to Coastal Bronze.

Drop Ship Policy

Coastal Bronze does not drop ship to private residences, only to businesses. Customers requesting drop shipment take full responsibility for the merchandise. All drop shipments will incur a special drop ship fee of \$5.00.

<u>Claims</u>

All shipments become the customers' property when they pass into the hands of the transportation carrier. In the event that merchandise arrives damaged, do not refuse the shipment. Note next to your receiving signature that you have received a damaged box and place a claim with the freight carrier. Hidden damage should be reported to the carrier as soon as discovered. Coastal Bronze will assist in resolving the claim.

Payments

Payment terms are Net 30 days from invoice date, unless otherwise stated.

All payments to be made to:

Coastal Bronze, 31121 Via Colinas #1002, Westlake Village, CA. 91362, 877-227-6603

Coastal Bronze reserves the right to change terms for any customer at any time.

Finance charges of 1.50% per month will be applied to balances past the due date. Continued late payments may result in loss of credit terms and orders being shipped C.O.D.

Coastal Bronze accepts credit card payments through, AMERICAN EXPRESS, VISA, or MASTER CARD. Customer may choose any of the listed credit cards for payment of product and/or shipping charges, but payment must be made in advance of shipment.

Internet Activities

Coastal Bronze does not go to market through INTERNET ONLY COMPANIES. The List Pricing for products are on the web site. Showroom dealers who have internet activites may NOT ADVERTISE LESS THAN A LIST PRICE ON THEIR WEB SITE FOR COASTAL BRONZE PRODUCTS. Coastal Bronze will check regularly for compliance with this policy and take appropriate action when non-compliance is found. Our goal is to direct business to displaying showroom dealers.

Limited Warranty

Coastal Bronze warrants all flat goods (non-locking) to be free of defects in material and craftsmanship for five years from the original invoice date.

Coastal Bronze warrants all locking goods, including locks, latches and deadbolts, to be free of defects in material and craftsmanship for 1 year from the original invoice date. In areas of high humidity or proximity to ocean, warrants is 6 months.

These warranties are extended to the original purchaser and the original installation site. Warranty is non-transferable and proof of purchase is required. In any case, Coastal Bronze is not responsible for removal or installation of the replacement hardware or repaired parts, or for any damage caused by mishandling, improper installation, tampering, abuse or any events outside the control of Coastal Bronze.

This warranty sets forth the exclusive remedy with respect to any and all losses or damages resulting from any cause whatsoever. Coastal Bronze shall in no event be liable for consequential or incidental damages of any kind, whether by negligence or otherwise.

Coastal Bronze makes no other warranty, expressed or implied, including implied warranties of merchantability and fitness for a particular purpose with respect to its products except as set for above. No customer, distributor, sales person, showroom, dealer or other entity has the authority to alter these warranties either orally or in writing.

Coastal Bronze adds a patina to all products to simulate aged bronze. Finishes will develop a wear highlight and may change color based on environment. This is not considered a defect, but part of the natural beauty of aged bronze.

Order Discrepancies

All orders are carefully packed and inspected prior to shipping. Coastal Bronze will pay all charges associated with packing or shipping errors. Dealers are required to pay all charges associated with their errors. Mistakes and short orders must be reported within five (5) working days of delivery.

Returned Goods

ALL products to be returned to Coastal Bronze, regardless of reason, must be authorized prior to their return and have a RE-TURNED GOODS AUTHORIZATION number. All returns must be shipped prepaid, as Collect or COD shipments will be refused and returned to sender. Shipments without an RGA number on the outside of the carton will be refused and returned to sender.

Regular goods are returnable up to 90 days from invoice date if un-opened and in original packaging. Goods must be accompanied with a factory issued RETURN GOODS AUTHORIZATION form and number along with a copy of the invoice. All returns will be credited at the net value on the invoice less a 25% restocking fee only after inspection. Defective goods will either be repaired or replaced within a reasonable period. Defective goods must be accompanied with a RGA form, RGA number, invoice and freight prepaid. COD Returns will be refused.

Cancellations

Orders may be cancelled prior to shipping. If shipping has taken place, then the customer is liable for shipping charges and a restocking fee of 25%. All orders are shipped within 72 hours of receipt and acceptance by the factory. Customers will be notified of any back orders or delays via e-mail to designated contact.

Specifications and Procedures

Due to the nature of many of the products, in the range, sizes may vary to a small degree. Coastal Bronze reserves the right to discontinue or change any product, design, function, finish or price without prior notice.

Strength of Bronze

Most bronze used in casting hardware today is composed of 85% copper and the rest in various other metals. The strength of steel is two to three times stronger then copper. This is important to note when using bronze to support heavy doors or gates.

A Note about Finishes

Bronze ages gracefully and may change in appearance due to varying environmental conditions. Bronze patina finishes will develop a wear highlight with frequency of use. When bronze is exposed to air it will tarnish quickly and turn brown. Bronze exposed to exterior elements and conditions will turn green. This discoloration is referred to as patina. This patina process starts immediately upon installation. None of these conditions are considered defects, but part of the natural beauty of aged bronze.

We strive to match finishes within a given order, but parts ordered at a later date may not match the original pieces. They should however, age to match the original pieces.

35

Coastal Bronze Retail Price List - 2014

Model #	Description	Price Each
20-105	Non Active Strap Hinge - 5" x 1-1/2"	\$ 21.00
20-108	Non Active Strap Hinge - 8" x 2"	\$ 36.00
20-112	Non Active Strap Hinge - 12" x 2"	\$ 69.00
20-115	Non Active Strap Hinge - 15" x 2-1/4"	\$ 79.00
20-120	Non Active Strap Hinge - 20" x 2-1/2"	\$129.00
20-125	Non Active Strap Hinge - 25" x 2-1/2"	\$175.00
20-140	Non Active Band Hinge - 10" x 2"	\$118.00
20-145	Non Active Band Hinge - 15" x 2"	\$172.00
20-150	Non Active Band Hinge - 22" x 2"	\$245.00
20-155	Non Active Band Hinge - 28" x 2"	\$305.00
20-250	Pintle on plate	\$ 95.00
20-251	Screw In Pintle - 3-1/2"	\$ 60.00
20-251-H	Screw in Pintle, Heavy - 5-1/2"	\$ 95.00
20-252-LH	Jam Pintle - LH	\$125.00
20-252-RH	Jam Pintle - RH	\$125.00
20-255	Pintle in Pipe	\$180.00
20-260	Pintle on Plate, Small	\$ 49.00
20-305	Edge Mout Hinge	\$ 98.00
20-310	T-Band Hinge	\$160.00
20-312	Band Hinge without Pintle - 12" x 2"	\$142.00
20-317	Band Hinge without Pintle - 17" x 2"	\$189.00
20-324	Band Hinge without Pintle - 24" x 2"	\$265.00
20-330	Band Hinge without Pintle - 30" x 2"	\$325.00
20-312-A	Band Hinge Arch without Pintle - 12" x 2"	\$142.00
20-317-A	Band Hinge Arch without Pintle - 17" x 2"	\$189.00
20-324-A	Band Hinge Arch without Pintle - 24" x 2"	\$265.00
20-330-A	Band Hinge Arch without Pintle - 30" x 2"	\$325.00
20-350	Band Hinge without Pintle - 12" x 1-1/4" - Small	\$ 95.00
20-380-LH	Loose Pin Band Hinge - 18" - LH	\$485.00
20-380-RH	Loose Pin Band Hinge - 18" - RH	\$485.00
20-413	Non-Active Band Hinge - 13" x 2" Flare 4"	\$162.00
20-422	Non-Active Band Hinge - 22" x 2" Flare 4"	\$231.00
20-500	H-Hinge 4-7/8" x 7" Bolt	\$195.00
20-501	H-Hinge 4-7/8" x 7" Screw	\$195.00
30-100	Single Cylinder Deadbolt Square	\$189.00
30-100-D	Double Cylinder Deadbolt Square	\$255.00
30-110	Single Cylinder Deadbolt Arch	\$189.00
30-110-D	Double Cylinder Deadbolt Arch	\$255.00
30-120	Single Cylinder Deadbolt Euro	\$189.00
30-120-D	Double Cylinder Deadbolt Euro	\$255.00
30-200	Small Single Cylinder Deadbolt Square	\$175.00
30-200-D	Small Double Cylinder Deadbolt Square	\$216.00
30-250	Patio Bolt Square Plate	\$ 85.00
30-251	Patio Bolt Arch Plate	\$ 85.00
30-252	Patio Bolt Euro Plate	\$ 85.00
30-265	Patio Deadbolt Square Plate	\$165.00
30-270	Patio DeadBolt Arch Plate	\$165.00
30-275	Patio DeadBolt Euro Plate	\$165.00
30-400	Butt Hinge - 4" X 4", Button	\$ 86.00
30-401	Butt Hinge - 4" X 4", Ball	\$ 86.00
30-402	Butt Hinge - 4" X 4", Steeple	\$ 86.00
30-405	Butt Hinge - 5" x 4-1/2", Button	\$130.00
30-406	Butt Hinge - 5" x 4-1/2", Ball	\$130.00

31121 Via Colinas #1002 Westlake Village, CA. 91362 Tel: 877.227.6603 • Fax: 888.778.7889

www.coastalbronze.com

Coastal Bronze Retail Price List - 2014

Model #	Description	Price Each
30-407	Butt Hinge - 5" x 4-1/2", Steeple	\$130.00
30-410	Templet Hinge - 4" x 4"	\$ 41.00
30-420	Templet Hinge - 4-1/2" x 4-1/2"	\$ 47.00
30-450	Stainless Spring Hinge - 4-1/2" x 4-1/2"	\$188.00
40-300	Thumb Latch - 8" Drop Bar Not Included	\$ 89.00
40-310	Thumb Latch - 10" Drop Bar Not Included	\$160.00
40-315	Extension Kit for Thumb Latch - 5" for 40-300 and 40-310	\$ 24.00
40-330	Double 8" Thumb Latch - 1-1/2"-1-7/8" Includes Drop Bar	\$295.00
40-335	Double 8" Thumb Latch - 2"-2-3/8" Includes Drop Bar	\$295.00
40-340	Double 8" Thumb Latch - 2-1/2"-2-7/8" Includes Drop Bar	\$295.00
40-345	Double 8" Thumb Latch - 3"-3-1/2" Includes Drop Bar	\$295.00
40-350	Double 10" Thumb Latch - 1-1/2"-1-7/8" Includes Drop Bar	\$425.00
40-355	Double 10" Thumb Latchr - 2"-2-3/8" Includes Drop Bar	\$425.00
40-360	Double 10" Thumb Latch - 2-1/2"-2-7/8" Includes Drop Bar	\$425.00
40-365	Double 10" Thumb Latch - 3"-3-1/2" Includes Drop Bar	\$425.00
40-400	Pull Handle - 8"	\$ 79.00
40-410	Pull Handle - 10"	\$160.00
40-700	Bar Pull Handle - 12"	\$185.00
40-710	Bar Pull Handle - 8"	\$145.00
40-725	Bar Pull Handle - 17"	\$275.00
50-100	Drop Bar with Knob - 7-1/2"	\$112.00
50-125	Drop Bar with no Knob - 7-1/2"	\$109.00
50-130	Drop Bar - 6-1/2" Reverse Bevel	\$115.00
50-150	Drop Bar - 6-1/2"	\$ 75.00
50-250	Gate Stop	\$ 52.00
50-300	Floor Gate Stop Heavy	\$285.00
50-400	Bar Latch	\$ 75.00
50-410	Gate Mortise Lock Plates	\$ 45.00
50-420	Locking Bar Latch	\$102.00
50-500	Jam Catch for Drop Bar	\$ 17.00
50-510	Reverse Bevel Catch	\$ 45.00
50-600	Cannon Ball Door Closer - 5 Pounds	\$350.00
50-605	Cannon Ball Door Closer - 8 Pounds	\$450.00
50-700	Cabin Hook - 4-1/2"	\$ 43.00
50-705	Cabin Hook - 7-1/2"	\$ 57.00
50-710	Cabin Hook - 10-1/2"	\$ 65.00
60-100-LH	Ring Turn Drop Bar Latch - 7" - LH	\$295.00
60-100-EH	Ring Turn Drop Bar Latch - 7" - RH	\$295.00
60-105	Ring on Plate - 2"	\$ 36.00
60-103	Ring Turn on Plate - 3-1/2"	\$134.00
60-200	Ring Turn on Plate - 4-1/2"	\$199.00
60-300-LH	Lever Turn Drop Bar with Latch - LH	\$375.00
60-300-EH	Lever Turn Drop Bar with Latch - RH	\$375.00
	Lever turn on Plate - LH	\$135.00
60-310-LH 60-310-RH	Lever turn on Plate - Ln Lever turn on Plate - RH	\$135.00 \$135.00
	Drop Bar on Plate - KH Drop Bar on Plate, Octagonal Lever - LH	\$135.00 \$475.00
60-350-LH	•	\$475.00 \$475.00
60-350-RH	Drop Bar on Plate, Octagonal Lever - RH	
60-360-LH	Drop Bar on Plate, Square Lever - LH	\$475.00 \$475.00
60-360-RH	Drop Bar on Plate, Square Lever - RH	\$475.00 \$425.00
70-100	Grill 14" x 14" / 2 bar x 3 bar	\$425.00
70-110	Grill 14" x 14" / 2 bar x 2 bar	\$405.00

Coastal Bronze Retail Price List - 2014

Model #	Description	Price Each
70-200	Window Latch with Mortice and Hook	\$ 55.00
70-210	Window Stay - 10"	\$ 57.00
70-212	Window Stay - 12"	\$ 66.00
70-300	Shutter Bolt - 6-1/2" / Throw 2"	\$ 99.00
70-300-14	Slide Bolt - 14" / Throw 2"	\$165.00
70-300-20	Slide Bolt - 20" / Throw 2"	\$195.00
70-500-LH	Shutter Dog - 7" - LH	\$ 58.00
70-500-RH	Shutter Dog - 7" - RH	\$ 58.00
70-600	New York Style - 1-1/4" / Pair	\$160.00
70-610	New York Style - 2-1/4" / Pair	\$187.00
70-620	Shutter T Hinge - 1-1/4"	\$ 89.00
70-625	Shutter T Hinge - 2-1/4"	\$104.00
70-650	Bahama Shutter Strap	\$ 99.00
70-655	Bahama Shutter Strap Double	\$151.00
70-680	Bahama Shutter Stays - 20"	\$115.00
70-700	Shutter Strap - 1-1/4"	\$ 97.00
70-710	Shutter Strap - 2-1/4"	\$110.00
70-800	Jam Mount Shutter Pintle - 1-1/4"	\$ 45.00
70-805	Jam Mount Shutter Pintle - 2-1/4"	\$ 50.00
80-100	Cane Bolt - 20"	\$283.00
80-100-32	Cane Bolt - 32"	\$395.00
80-100-48	Cane Bolt - 48"	\$490.00
80-200	Barrel Bolt - 7-3/4"	\$159.00
80-800	Round Knob on Plate - 1"	\$ 26.00
80-810	Oval Knob on Plate - 1-1/4"	\$ 26.00
80-820	Cabinet Pull - 4' cc, 5"	\$ 26.00
80-830	Bin Pull	\$ 26.00
90-100	Surface Slide Bolt - 8"	\$132.00
90-110	Mortise Plate for Slide Bolt - 8"	\$ 16.00
90-111	Mortise Plate for Slide Bolt - 6"	\$ 13.00
90-112	Mortise Plate for Slide Bolt - 4"	\$ 13.00
90-114	Universal Strike - 6" & 4"	\$ 16.00
90-115	Universal Strike - 8"	\$ 16.00
90-118	Flush Catch - 6"	\$ 14.00
90-200	Surface Slide Bolt - 4"	\$ 58.00
90-500	Door Stud Square - 1"	\$ 11.00
90-510	Door Stud Square - 1	\$ 11.00 \$ 13.00
90-560	Door Stud Square - 1-1/4 Door Stud Round - 1"	\$ 11.00 \$ 11.00
90-810		\$ 11.00 \$ 35.00
	Door Stud Square - 2"	\$ 35.00 \$ 35.00
90-860 Madal #	Door Stud Round - 2"	
Model #	Description	Price Each
10-010	Dummy Spindle	\$ 10.00
10-050	Spindles	\$ 3.50
10-100	Back to Back Kit for 12" and 17" Bar Pulls	\$ 50.00
10-150-H	Hex Head Lag, 5/16" by 1-1/2" Long	\$ 2.75
10-150-S	Square Head Lag, 5/16" by 1-1/2" Long	\$ 3.50
10-151-H	Hex Head Lag, 5-16" by 2-1/2" Long	\$ 6.75
10-151-S	Square Head Lag, 5-16" by 2-1/2" Long	\$ 5.25
10-200-K or L	Spring Latch - 2" Backset	\$ 38.00
10-234-K or L	Spring Latch - 2-3/4" Backset	\$ 38.00
10-238-K or L	Spring Latch - 2-3/8" Backset	\$ 38.00
10-240-LB	Latch Bolt 2"	\$ 38.00
10-242-LB	Latch Bolt 2-3/8"	\$ 38.00

31121 Via Colinas #1002 Westlake Village, CA. 91362 Tel: 877.227.6603 • Fax: 888.778.7889

www.coastalbronze.com

Coastal Bronze Retail Price List - 2014

Model #	Description Square Plate	Price Each
100-00-PAS	Square Plate 5" Passage	\$240.00
100-00-PIN	Square Plate 5" Privacy	\$240.00
100-00-DUM	Square Plate 5" Dummy	\$220.00
110-00-PAS	Square Plate 8" Passage	\$300.00
110-00-PIN	Square Plate 8" Privacy	\$300.00
110-00-DUM	Square Plate 8" Dummy	\$280.00
110-00-MOR	Square Plate 8" Mortise Entry	\$765.00
110-00-DBL	Square Plate 8" Mortise Double Cylinder	\$805.00
120-00-PAS	Square Plate 11" Passage	\$395.00
120-00-PIN	Square Plate 11" Privacy	\$395.00
120-00-PRI	Square Plate 11" Mortise Bolt Privacy	\$415.00
120-00-DUM	Square Plate 11" Dummy	\$375.00
120-00-PAT	Square Plate 11" Patio	\$415.00
120-00-ENT	Square Plate 11" Entry	\$495.00
120-00-DOU	Square Plate 11" Double Cylinder	\$535.00
120-00-MOR	Square Plate 11" Mortise Entry	\$825.00
120-00-DBL	Square Plate 11" Mortise Double Cylinder	\$855.00
130-00-MOR	Square Plate 18" Mortise Entry	\$995.00
130-00-DUM	Square Plate 18" Dummy	\$736.00
125-00-PPO	Square Push Plate Only 12"	\$184.00
125-00-PUL	Square Push Plate 12" with Handle	\$295.00
Model #	Description Arch Plate	Price Each
200-00-PAS	Arch Plate 5" Passage	\$240.00
200-00-PAS 200-00-PIN	Arch Plate 5" Privacy	\$240.00
200-00-P IN	Arch Plate 5" Dummy	\$220.00
210-00-PAS	Arch Plate 8" Passage	\$300.00
210-00-PAS 210-00-PIN	Arch Plate 8" Privacy	\$300.00
210-00-PIN 210-00-DUM	Arch Plate 8" Dummy	\$280.00
210-00-DOM 210-00-MOR	Arch Plate 8" Mortise Entry	\$ 765.00
210-00-MOK 210-00-DBL	Arch Plate 8" Mortise Double Cylinder	\$805.00
220-00-PAS	Arch Plate 11" Passage	\$395.00
220-00-PAS 220-00-PIN	Arch Plate 11" Privacy	\$395.00 \$395.00
220-00-PIN 220-00-PRI	Arch Plate 11" Mortise Bolt Privacy	\$415.00
220-00-PKI 220-00-DUM	Arch Plate 11" Dummy	\$375.00
220-00-DOW	Arch Plate 11" Patio	\$375.00 \$415.00
220-00-PAT 220-00-ENT	Arch Plate 11" Entry	\$415.00 \$495.00
	-	\$ 49 5.00 \$535.00
220-00-DOU	Arch Plate 11" Double Cylinder Arch Plate 11" Mortise Entry	\$825.00
220-00-MOR		
220-00-DBL	Arch Plate 11" Mortise Double Cylinder	\$855.00 \$995.00
230-00-MOR	Arch Plate 18" Mortise Entry	\$995.00 \$736.00
230-00-DUM	Arch Plate 18" Dummy	\$736.00 \$470.00
225-00-PPO	Arch Push Plate Only 12"	\$170.00 \$205.00
225-00-PUL	Arch Push Plate 12" with Handle	\$295.00

Coastal Bronze Retail Price List - 2014

Model #	Description Euro Plate	Price Each
300-00-PAS	Euro Plate 5" Passage	\$240.00
300-00-PIN	Euro Plate 5" Privacy	\$240.00
300-00-DUM	Euro Plate 5" Dummy	\$220.00
310-00-PAS	Euro Plate 8" Passage	\$300.00
310-00-PIN	Euro Plate 8" Privacy	\$300.00
310-00-DUM	Euro Plate 8" Dummy	\$280.00
310-00-MOR	Euro Plate 8" Mortise Entry	\$765.00
310-00-DBL	Euro Plate 8" Mortise Double Cylinder	\$805.00
320-00-PAS	Euro Plate 11" Passage	\$395.00
320-00-PIN	Euro Plate 11" Privacy	\$395.00
320-00-PRI	Euro Plate 11" Mortise Bolt Privacy	\$415.00
320-00-DUM	Euro Plate 11" Dummy	\$375.00
320-00-PAT	Euro Plate 11" Patio	\$415.00
320-00-ENT	Euro Plate 11" Entry	\$495.00
320-00-DOU	Euro Plate 11" Double Cylinder	\$535.00
320-00-MOR	Euro Plate 11" Mortise Entry	\$825.00
320-00-DBL	Euro Plate 11" Mortise Double Cylinder	\$855.00
330-00-MOR	Euro Plate 18" Mortise Entry	\$995.00
330-00-DUM	Euro Plate 18" Dummy	\$736.00
325-00-PPO	Euro Push Plate Only 12"	\$184.00
325-00-PUL	Euro Push Plate 12" with Handle	\$295.00
Model #	Description Special Plate	Price Each
400-00-PAS-LH	Drop Bar Case Latch - LH	\$295.00
400-00-PAS-RH	Drop Bar Case Latch - RH	\$295.00
800-20-PAS	Offset Square Plate 4-1/2" Round Lever	\$260.00
800-40-PAS	Offset Square Plate 4-1/2" Octoganol Lever	\$260.00
800-50-PAS	Offset Square Plate 4-1/2" Ring Turn	\$260.00
900-00-PAS	Hourglass Plate Passage	\$315.00
Model #	Description	Price Each
500-10	Privacy Bolt	\$ 86.00
500-25	Door Stop	\$ 29.00
500-50	Edge Pull	\$ 29.00
500-55	Arched Pocket Pull	\$ 57.00
500-57	Square Pocket Door Pull	\$ 57.00
500-60	Door Knocker 3-1/2" Dia.	\$132.00
500-61	Door Knocker 4-3/4" Dia.	\$190.00
500-65	Arch Door Bell	\$ 57.00
500-68	Square Door Bell	\$ 57.00

Door Hardware Sets Tubular

Each hardware set will include two knobs/levers, two back plates, spindle, spring latch and a bolt latch if specified.

Door Hardware Sets Mortise

Each hardware set will include two knobs/levers, two back plates, spindle, mortise box and cylinder.

Door Thickness

Interior products are supplied with mounting hardware to accommodate 1-3/8" and

1-3/4" door thickness. Please specify if you require mounting hardware for thicker door.

Exterior products are supplied with mounting hardware to accommodate 1-3/4" door thickness. For tubular entry sets we can accommodate up to 4" door thickness, however, a \$40 list Surcharge will apply for any door thicker than 2-1/2"

Backset

Tubular products are supplied with a 2-3/8" backset latch as standard. Should a 2-3/4"

Backset latch be required, please specify at the time of your order.

Mortise products are supplied with a 2-1/2" backset mortise lock as standard.

Should a 2-3/4" backset lock be required, please specify at the time of your order.

Strike & Faceplate

Products are supplied with a T-Strike and square edge faceplate as

Standard. Please specify if you require a Full Lipped or radius edge faceplate.

31121 Via Colinas #1002 Westlake Village, CA. 91362 Tel: 877.227.6603 • Fax: 888.778.7889